

Dynamically Managing Hardware I/O Configuration Using VM

Rick Barlow Nationwide Insurance

March 3, 2009 Session 9134

Disclaimer



The content of this presentation is for information only and is not intended to be an endorsement by Nationwide Insurance. Each site is responsible for their own use of the concepts and examples presented.



SHARE 112 - Session 9134

Topics



- Benefits of Dynamic Configuration
- Elements of Dynamic I/O Configuration
- Dynamically Changing your I/O Configuration
 HCD
 - Native VM commands





Dynamic I/O Configuration

- Modify the hardware I/O definitions (IOCDS) without an outage
 - Native VM CP commands
 - New with VM/ESA Version 2 Release 1.0 GA October 1995
 - Commands based on hardware requirements
 - Add, change, delete CHPID, CNTLUNIT, IODEVICE
 - Modify the software view of I/O definitions
 - Reset I/O control blocks
 - Devices that do not support Sense commands
 - Clear control blocks of devices with errors
 - VM HCD and HCM
 - New with z/VM Version 4 Release 4.0 GA August 2003
 - Manage I/O definitions for all LPARs on a processor



Comparisons Between Native VM Commands and HCD



- VM dynamic tightly linked to hardware requirements only
 - HCD requires additional information
 - IODF information
 - Help prevent mistakes
 - z/OS HCD has additional restrictions for other subsystems JES
- VM uses simple line commands
 - VM HCD uses HCM
 - z/OS HCD uses either:
 - ISPF panels (and multiple entries and confirmations)
 - HCM
 - Same HCM works for either
- VM commands permit *all* changes allowed by hardware
 - HCD imposes restrictions
 - Safeguards in HCD to help avoid mistakes but complicate some valid changes

Decision



Choose how and where to manage I/O configuration

- z/VM
 - VM Configuration CP commands and IOCP
 - Knowledgeable users
 - Easier and Faster
 - z/VM HCD and HCM
 - New users of z/VM
 - More controlled
 - Considerations
 - Cannot mix HCD / HCM with native CP commands
 - For the duration of an IPL
 - One-time switch from HCD / HCM to native CP commands is possible
 - Return to HCD / HCM requires POR
- z/OS is easier if the machine has z/OS LPARs or guests
 - z/VM can use the IODF generated by z/OS HCD
 - z/OS cannot use the IODF generated by z/VM HCD



SHARE 112 - Session 9134

Differences



- VM Configuration
 - Each machine has a unique IOCP source
 - Special devices coded in SYSTEM CONFIG
 - Older devices that don't response to sense command
 - Devices that require additional configuration
 - e.g. Printers
 - Console information
 - Shared devices not identified
 - Special handling such as offline at IPL
- HCD and HCM
 - All machines in a single view
 - Common IODF has software view for all
 - Shared devices identified
 - Additional information
 - Switch information



SHARE 112 - Session 9134



Advantages of HCD

- Single point of control
 - Hardware and software definitions both maintained with HCD; activated with data stored in IODF
- Automatic lock-step approach
 - After successfully performing dynamic changes in the running system, the changes are applied to the prospective IOCDS, written to the Support Element to be available for the next POR
- Automatic backout and recovery capability
 - If an error is encountered anywhere in the process, all changes are backed out.
- Check consistency between hardware and software definitions
 - Guaranteed via unique tokens

Elements of Dynamic I/O Configuration



SYSTEM CONFIG

- CMS file on the PARM disk
- Enable Dynamic I/O
- Specify IODF if using HCD to manage hardware and software
- If not using HCD
 - I/O device definitions (software view of I/O)
 - Additional system-wide options



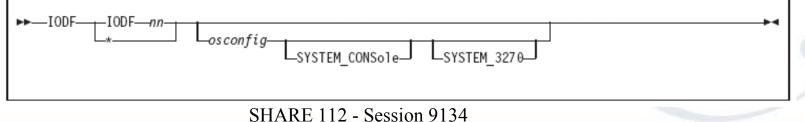
SYSTEM CONFIG HCD



- IODF statement
 - IODF*nn*
 - Name of the IODF file to be used
 - Filetype must be PRODIODF
 - Must reside on PARM disk
 - osconfig

Optional specification of VM I/O configuration in the IODF

- SYSTEM_CONSole
 - Specifies that the Operating System Messages panel on the Hardware Management Console can serve as a system operator console.
 - Can only be used if osconfig specified
- SYSTEM_3270
 - Specifies that the integrated 3270 console on the Hardware Management Console can serve as a system operator console.
 - · Can only be used if osconfig specified
- Specify only IODFnn to cause HCD management of only hardware I/O configuration



SYSTEM CONFIG HCD



- Statements always ignored when IODF specified
 - Subsequent IODF statements (i.e. only the first IODF statement remains valid)
 - FEATURES DISABLE/ENABLE DYNAMIC_IO
 - FEATURES DISABLE/ENABLE SET_DYNAMIC_IO
- Statements ignored when an IODF statement with osconfig is specified
 - RDEVICE
 - DEVICES ACCEPTED/NOTACCEPTED
 - DEVICES DYNAMIC_I/O/NOTDYNAMIC_I/O
 - DEVICES OFFLINE_AT_IPL/ONLINE_AT_IPL
 - DEVICES SENSED/NOTSENSED
 - DEVICES SHARED/NOTSHARED
 - HOT_IO_RATE
 - OPERATOR_CONSOLES
 - EMERGENCY_MESSAGE_CONSOLES
 - FEATURES DISABLE/ENABLE SET_DEVICES



SYSTEM CONFIG CP Commands



- Features section
 - Enable and Disable sections
 What functions can and cannot be used
- Recommended for Enable
 - Authorize users system-wide to use certain functions
 - SET_DYNamic_i/o, SET_DYNamic_io Allow turning Dynamic I/O on and off
 - SET_DEVices Allow changing the software view
 - Tell CP whether, and how, to activate certain system functions
 - NEW_DEVices_initialized_when_added How to handle hardware MCH interrupts
- Recommended for Disable
 - Disable Hardware I/O Changes
 - DYNamic_i/o, DYNamic_io Allow dynamic changes
 - Dynamic changes can be enabled with CP SET DYN ON when changes will be done

SYSTEM CONFIG extract CP Commands



Disable , /* Disable the following features */
DYNamic_I/O, /* Disable hdw i/o changes */

SYSTEM CONFIG CP Commands



- I/O device definitions (software view of I/O)
 - Only necessary for devices which do not respond to sense ID
 - Alter default characteristics for specific devices
 Printers
 - How to handle specific devices at initialization
 - Which devices to bring online at IPL time
 - How to handle hardware I/O interrupts
- Ignored if IODF is in use



SYSTEM CONFIG extract CP Commands



Rdevice 0020-002D Type **TELE2 ADAPTER** Rdevice 002E Type BSC_ADAPTER Rdevice 002F-0030 **TELE2 ADAPTER** Type Rdevice 0031-0038 Type BSC ADAPTER Rdevice 0039 Type TELE2_ADAPTER Rdevice 003A-003F Type BSC ADAPTER Rdevice 06F0-06FF Type 3420 Model 8 Dual Density Yes Rdevice 0D0C IMPact_Printer Afp No Type

VMTEST: VMSOUTH: Rdevice 0700-076F Type Tape
VMTEST: VMSOUTH: Rdevice 0B00-0B40 Type Tape
VMTEST: VMSOUTH: Rdevice 10A0-10AF Type 3270_display
VMTEST: VMSOUTH: Rdevice 0EA0-0EBF Type Tape
VMTEST: VMSOUTH: Rdevice 0EA0-0EBF Type Tape
VMTEST: VMSOUTH: Rdevice 0C40-0C5F Type CTCA



SHARE 112 - Session 9134

SYSTEM CONFIG extract CP Commands



INITialized_at_ipl 0000-FFFF,				
NOTINITialized	_			
	AOCO-AOFF A1CO-A1FF A	A2C0-A2FF A3		v
	9000-9FFF,		•	*
	5000-5FFF,			*
Online at TDI		/ Flashcor	by targets	
	0000-FFFF,			_
Offline_at_IPL	0020-0030 0033-0035 (0037-003F,	/* EP devices	*
	0D07 0D0B-0D0E 0D90-0	0097,	/* printers	*
	0881 0891 0883,		/* LMU - EDC-N	*
	0892 0893,		/* LMU - RESS	*
	A0C0-A0FF A1C0-A1FF A	A2C0-A2FF A3	3C0-A3FF, /* PA	v
	9000-97FF 9801-9FFF,	/* RDC3 DS8	3100	*
	5000-5FFF,	/* RDC3 DS8	3100 FC targets	*
Sensed	0000-FFFF,			
NotSensed,				
	A0C0-A0FF A1C0-A1FF A	A2C0-A2FF A3	3C0-A3FF, /* PA	v
	9000-97FF 9801-9FFF,	/* RDC3 DS8	3100	*
	5000-5FFF,	/* RDC3 DS8	3100 FC targets	*
NOTACCEPTED,				
	A0C0-A0FF A1C0-A1FF A	A2C0-A2FF A3	3C0-A3FF, /* PA	v
	9000-97FF 9801-9FFF,	/* RDC3 DS8	3100	*
	5000-5FFF	/* RDC3 DS8	3100 FC targets	*

SHARE 112 - Session 9134

This information is for sharing only and not an endorsement by Nationwide Insurance

16

Elements of Dynamic I/O Configuration



- Facilities for Enabling dynamic I/O configuration
 - Hardware
 - Software
- IOCP/IOCDS file
- Hardware and Software Functions and Commands
 - HCD and HCM
 - z/VM CP commands
 - Add/Modify/Delete Definitions
 - Channel Paths, Control Units, I/O Devices
 - Select or Change active IOCDS








Enabling Dynamic I/O on Hardware

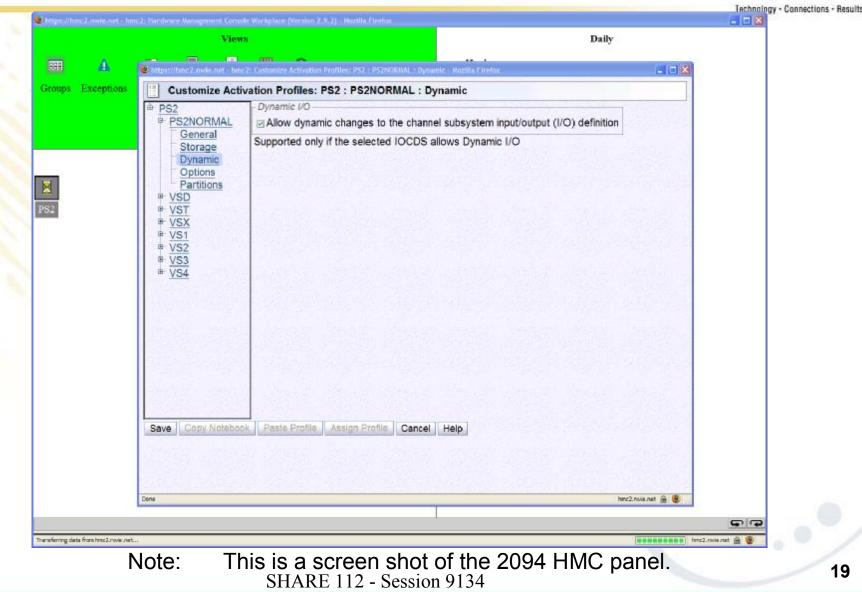
- Supported on IBM processors since 9021 with VM/ESA Version 2 Release 1 (circa 1994)
- All models with a Hardware Management Console (HMC)
 - Customize Activation Profiles
 - Select your Processor profile
 - View the "Dynamic" 'tab'
 - Check the box for "Allow dynamic changes to the channel subsystem input/output (I/O) definition"





19

Enabling Dynamic I/O on Hardware





Enabling Dynamic I/O on Hardware

Technology · Connections · Results

Istomize Activation Profiles : PS1	
Pynamic I/0 PS1	nat n
Allow dynamic changes to the channel subsystem input/output (I/O) definition PS1:VS2 PS1:VS1	Configure
P\$1:V\$4 P\$1:V\$3	P⇒ı Reassign ■ Channel Patl
PS1:VST	0SA Advance
	Enable I/O
	Change LPAI
	? Help
oorted only if the selected IOCDS allows Dynamic I/O	
eneral Storage Dynamic Options Partitions	ф Ф
ve Copy notebook Paste notebook Assign profile Cancel Help	
plicoton or open object y DCAF Target Lotus Damina Go Webserver -	👸 12:11:09 pm
Note: This is a screep shot of the $2094 \ \Box MC$	nanel
Note: This is a screen shot of the 2084 HMC	panon
SHARE 112 - Session 9134	pariol


20



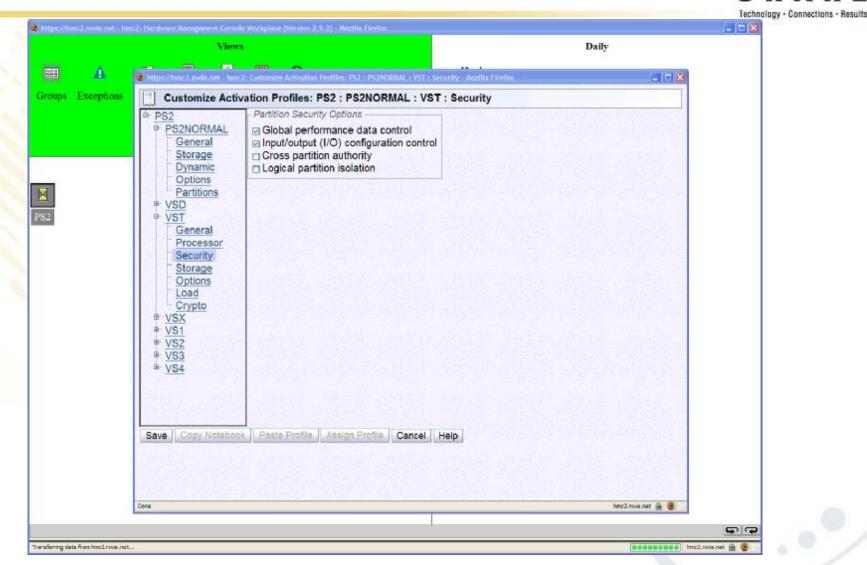
Enabling Dynamic I/O on Hardware

- Allow **One** LPAR to Control I/O for Entire CEC
 - Choose which LPAR will "own" the configuration and make all changes from that LPAR
 - Hardware and software I/O configurations are synchronized using configuration tokens
 - VM LPARs can share tokens; z/OS and VM LPARs cannot
- All models with a Hardware Management Console (HMC)
 - Customize Activation Profiles
 - Select your LPAR profile
 - View the "Security" 'tab'
 - Check the box for "Input/output (I/O) configuration control"





Authorizing Dynamic I/O on Hardware; Allow One LPAR to Control I/O for Entire CEC





Enabling Dynamic I/O in Software

SYSTEM CONFIG – HCD

IODF IODF xx [OSCONFIG SYSTEM_CONSole SYSTEM_3270] Specify IODF information to z/VM CP

SYSTEM CONFIG – CP Commands

Features, Enable, DYNamic I/O,

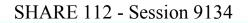
Allow hardware I/O changes

SET_DYNamic_io, Allow use of SET DYNamic ON/OFF command

SET_DEVices, Allow privileged users to reset CP's view of real devices

NEW_DEVices_initialized_when_added


CP will create a real device control block (RDEV) when it receives an I/O machine check (IOMCK)



One Time Hardware Enablement



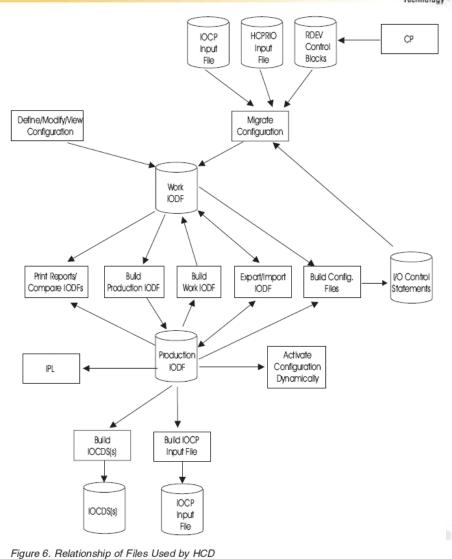
- Shutdown VM and all other systems on the processor
- POR (IML / Activate) the processor
 - Must be done once to activate an IOCDS with a VM TOKEN
 - Stand-Alone IOCP on all processors later than 9672 CMOS processors can write an IOCDS using a source file modified by the VM IOCP EXEC.



HCD File Relationship

JAARE Technology · Connections · Results

- Work IODF
- HCD
- Production IODF
- HCD
 - IOCDS

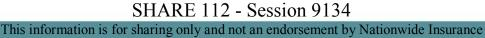


SHARE 112 - Session 9134 This information is for sharing only and not an endorsement by Nationwide Insurance

HCD Challenges



- How to copy / import IODF from z/OS
 - Use z/OS HCD to EXPORT IODF and send to VM
 - IODF will be in the correct format to import to VM HCD
- How to successfully import IOCP source
 cbdsmigr iodf03 workiodf f machine1 iocp a i machine1 9672-x77 lpar
 - Requires significant modifications to IOCP source to provide information required by HCD
 - Tags not fully documented





IOCP / IOCDS Preparation

IOCP command syntax

IOCP iocpname (DYN IxP WRTxx LPAR DESC1 SYS1 DESC2 IODF00

- DYN indicates that the IOCDS will be written with a TOKEN that will be used after POR to prevent other LPARs from modifying the I/O configuration
- IXP is used to cause IOCP to write an IOCDS for an non-EMIF processor
- IZP is used to cause IOCP to write an IOCDS for an EMIF-capable processor
- IYP is used to cause IOCP to write an IOCDS for a z900 or z800 processor
- ICP is used to cause IOCP to write an IOCDS for a z990, z890 or z9 processor
- LPAR indicates that the IOCP contains multiple LPARs
 - Omit for z9 and later or older machine running in basic mode
- Include DESC1 and DESC2 if z/OS LPARs or guests will also be active





- Does not apply to HCD / HCM because HCD handles
- Dynamic I/O changes must be implemented in a careful process or you will not be able to activate a new IOCDS and all dynamic changes will be lost at a future machine POR.
- The designers call this a LOCKSTEP process.
 - Plug-and-Play mode available for the adventurous
- I recommend using an EXEC for all commands so that return codes can be checked and no further commands are executed.

Safe Dynamic I/O



- Update the IOCP source statements with proposed changes
- Run IOCP EXEC with NOWRT option to check syntax
 - Do not load or activate
- Issue CP commands to dynamically make changes
 - **NOTE:** If any command fails, keep track of what was completed. Either reverse the completed commands or fix the failed commands. Write either the old or a new IOCP to a new IOCDS and activate it.
- If commands complete successfully, run IOCP EXEC again with write option to create an IOCDS
- Issue CP SET IOCDS_active command to activate the new IOCDS
 - This will change the hardware pointer so that the new IOCDS is selected at a future POR.

Hardware Token



z/VM Token

Ouery TOKEN CURrent

HCPCCO6816E Dynamic I/O changes are not allowed on this system The current channel subsystem configuration token is: VM-TOKEN11/03/0509:46:3408/18/0523:32:53

Query TOKEN [TARget]

HCPCCO6816E Dynamic I/O changes are not allowed on this system The target channel subsystem configuration token is:

VM-TOKEN11/03/0509:46:3408/18/0523:32:53PSYS IODF03

z/OS Token

Query TOKEN [TARget]

HCPCCO6816E Dynamic I/O changes are not allowed on this system The target channel subsystem configuration token is: P4 IODF05

SHARE 112 - Session 9134

Verify Dynamic is Enabled



- Verify that Dynamic I/O changes are allowed Query DYN Dynamic I/O changes are not allowed on this system
- Why?
 - Features Disable DYNamic I/O is in my SYSTEM CONFIG
 - Enable it: CP SET DYNamic ON System is now enabled for dynamic I/O changes
- Verify that Dynamic I/O changes are allowed Query DYN

Dynamic I/O changes are allowed on this system

IOCP Statements



CHPID Statement

-		
[symbol]	CHPID	PATH=(chpid number[,chpid number]) TYPE={BL BY CBY CVC CNC CTC CFP CFR CFS CBP CBR CBS ICP OSA OSD OSE FCV FC FCP IQD} [SWITCH=number]
		[PART={(namel0[,REC])
		(access list)
		((access list)[,(candidate list)][,REC])}]
		[PARTITION={(namel0[,REC])
		(access list)
		((access list)[,(candidate list)][,REC])}]
		[NOTPART={(access list)
		((access list)[,(candidate list)])}]
		[SHARED]
		[CPATH=(chpid number[,chpid number])]
		[OS=value]
		[IOCLUSTER=name]

IOCP Statements



CNTLUNIT Statement

[
[symbol]	CNTLUNIT	CUNUMBR=number
		PATH=(chpid[,chpid])
		[LINK=(link address[,link address])]
		[CUADD=address]
		[PROTOCL={DISIS4}]
		SHARED={YIN}
		UNIT=type
		UNITADD=((address[,number]),)
		UNITADD=((address[,number]),)



SHARE 112 - Session 9134

IOCP Statements



IODEVICE Statement

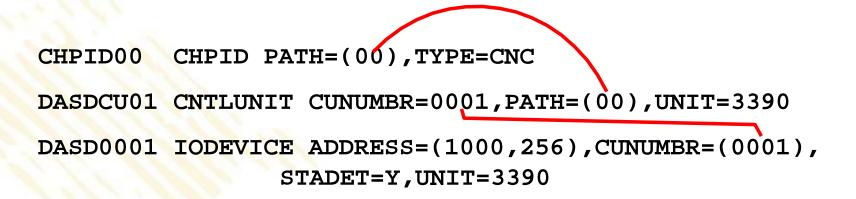
Γ	[aumaha]		
	[symbol]	IODEVICE	ADDRESS=(address[,number])
			CUNUMBR=(number[,number])
			[MODEL=model]
			[{PART PARTITION NOTPART}=(name[,name])]
			[PATH=chpid]
			[TIMEOUT={YIN}]
			UNIT=device
			[UNITADD=address]
			[STADET={YIN}]



SHARE 112 - Session 9134



IOCP Statement Relationship





Conclusions



- When z/OS is present, let z/OS maintain IOCDS and let z/VM sense hardware changes
- IOCP and Native VM commands simpler for experienced user
 - No safeguards
- New to z/VM à use HCD and HCM
 - Lack of examples
 - Limited customer exploitation
 - Complex processes





Questions? VM Dynamic Examples

SHARE 112 - Session 9134

This information is for sharing only and not an endorsement by Nationwide Insurance

37

References



HELP DYNIO Change specific device handling after initialization Change the definition of an existing CHPID Change the definition of an existing control unit Change the definition of one or more existing real devices Change the IOCDS file used during the next POR Define a new channel path identifier Define a new control unit Define one or more new real devices Delete an existing channel path identifier Delete an existing control unit Delete one or more existing real devices Enable or disable the ability to dynamically change the processor's I/O configuration Turn configuration mode on or off

Bibliography



- Library bibliography HELP LIBRARY
- Pointer to VM publications from <u>http://www.vm.ibm.com/library</u>
- z/VM I/O Configuration V5R3 SC24-6100-02
- z/VM CP Messages and Codes V5R3 GC24-6119-04
- z/VM CP Planning and Administration V5R3 SC24-6083-04
- z/VM CP Commands and Utilities Reference V5R3 SC24-6081-04

Bibliography



- System z Input/Output Configuration Program User's Guide for ICP IOCP SB10-7037-07
- System z9 Business Class and Enterprise Class and eServer® zSeries 890 and 990
 Input/Output Configuration Program User's Guide for ICP IOCP SB10-7037-05 (Level 05a, September 2006)
- Hardware Management Console Operations Guide
 - You will need to get the correct manual for your CPU model and SEC.



Contact Information

Nationwide[®]



Rick Barlow Systems Engineering Consultant

Phone: (614) 249-5213

Internet: <u>Richard.Barlow@nationwide.com</u>



CP Query

- DYNamic_i/o or DYNamic_io [STATus]
 - Determine whether the dynamic changes are currently allowed
- DYNamic_i/o or DYNamic_io STORage
 - Display how much storage is available for dynamic changes
- CHPIDS
 - Display the machines 256 possible channel paths and their physical status

CHPID yy

- Display the status of all devices defined on a specified channel path
- PATHS [TO] rdev rdev1-rdev2
 - Display all paths to a device or range of devices and the path status
- TOKEN
 - Display the Current or Target configuration token





CP SET

DYNamic_i/o or DYNamic_io ON | OFF

Enable or disable CP's ability to make dynamic changes

CONFIGmode ON | OFF [RESET]

- Place the processor in configuration mode
- This can be done before doing a group of dynamic changes. However, individual command return codes cannot be captured.
- The RESET option tells CP to enter or exit configuration mode even if there is a mismatch between the software and hardware view of the I/O configuration.

NEW_DEVices INITialize_when_added ON | OFF

- Tells CP whether to initialize devices when I/O MCH is received.
- IOCDS_active An | Bn
 - Change the IOCDS that the processor will use during the next POR
- TOKEN
 - Update the configuration token description fields



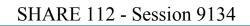
SHARE 112 - Session 9134



CP VARY

- Online | OFFline CHPID nn [FORCE]
 - Enable or disable hardware paths to devices
- ONline | OFFline PATH yy [TO|FROM] rdev|rdev1-rdev2|ALL
 - Enable or disable a logical path to devices
- ONline|OFFline rdev|rdev1-rdev2
 Enable or disable the device
- ONline|OFFline SUBchannel rdev|rdev1-rdev2
 - Enable or disable one or more subchannels
 - This is required before deleting a device.







CP DEFINE or CP DELETE

- CHPID|PATH
 - Add/delete a channel path identifier (CHPID) to/from the configuration
- CUICNTLUNIT
 - Add/delete a control unit to/from the configuration
- **DEVICE**|IODEVICE
 - Add/delete a device to/from the configuration

CP MODIFY

- CHPID|CU|DEVICE
 - Change some characteristic of an existing CHPID, CU or DEVICE

