



# High Availability for Linux on IBM System z Servers

Scott Loveland IBM Systems and Technology Group Poughkeepsie, NY d10swl1@us.ibm.com

August 14, 2008 Session 9276





© 2008 IBM Corporation

#### Trademarks

The following are trademarks of the International Business Machines Corporation in the United States and/or other countries.

e-business loao DB2\* **DB2** Connect FICON\* GDPS\* Hyperswap IBM\* IBM eServer IBM logo\* OS/390\* Parallel Sysplex\* System z Tivoli\* VM/ESA\* WebSphere\* 7/OS\* 7/VM\* zSeries\*

\* Registered trademarks of IBM Corporation

#### The following are trademarks or registered trademarks of other companies.

Intel is a registered trademark of the Intel Corporation in the United States, other countries or both.

Linux is a registered trademark of Linus Torvalds in the United States, other countries, or both.

Penguin (Tux) compliments of Larry Ewing.

Java and all Java-related trademarks and logos are trademarks of Sun Microsystems, Inc., in the United States and other countries.

UNIX is a registered trademark of The Open Group in the United States and other countries.

Microsoft, Windows and Windows NT are registered trademarks of Microsoft Corporation.

\* All other products may be trademarks or registered trademarks of their respective companies.

#### Notes:

Page 2

Performance is in Internal Throughput Rate (ITR) ratio based on measurements and projections using standard IBM benchmarks in a controlled environment. The actual throughput that any user will experience will vary depending upon considerations such as the amount of multiprogramming in the user's job stream, the I/O configuration, the storage configuration, and the workload processed. Therefore, no assurance can be given that an individual user will achieve throughput improvements equivalent to the performance ratios stated here.

IBM hardware products are manufactured from new parts, or new and serviceable used parts. Regardless, our warranty terms apply.

All customer examples cited or described in this presentation are presented as illustrations of the manner in which some customers have used IBM products and the results they may have achieved. Actual environmental costs and performance characteristics will vary depending on individual customer configurations and conditions.

This publication was produced in the United States. IBM may not offer the products, services or features discussed in this document in other countries, and the information may be subject to change without notice. Consult your local IBM business contact for information on the product or services available in your area.

All statements regarding IBM's future direction and intent are subject to change or withdrawal without notice, and represent goals and objectives only.

Information about non-IBM products is obtained from the manufacturers of those products or their published announcements. IBM has not tested those products and cannot confirm the performance, compatibility, or any other claims related to non-IBM products. Questions on the capabilities of non-IBM products should be addressed to the suppliers of those products.

Prices subject to change without notice. Contact your IBM representative or Business Partner for the most current pricing in your geography.



# Agenda

Page 3

- Definitions of High Availability
- Fundamental High Availability Guidelines
- High Availability considerations with z/VM and LPARs
- Reference Architectures
  - Active / Cold Standby Cluster
  - Active / Active Application Server Cluster with Database Mirroring on Linux
  - Active / Active Application Server Cluster with Database Sharing on Linux
  - Active / Active Application Server Cluster with Database Sharing on z/OS in a Parallel Sysplex
  - Active / Active Application Server Cluster with Database Sharing on z/OS Across Cities
- How we've tested these Architectures

# **Definitions of High Availability**

- High Availability (HA) Provide service during defined periods, at acceptable or agreed upon levels, and masks *unplanned* outages from end-users. It employs Fault Tolerance; Automated Failure Detection, Recovery, Bypass Reconfiguration, Testing, Problem and Change Management
- Continuous Operations (CO) -- Continuously operate and mask *planned* outages from end-users. It employs Non-disruptive hardware and software changes, nondisruptive configuration, software coexistence.
- Continuous Availability (CA) -- Deliver non-disruptive service to the end user 7 days a week, 24 hours a day (there are no planned or unplanned outages).

Definitions adopted from the IBM HA Center of Competence in Poughkeepsie, NY.

# Fundamental High Availability Guidelines

- Redundancy, Redundancy, Redundancy Duplicate everything to eliminate single points of failure. Examples:
  - Duplication
    - LPARs
    - Operating systems
    - Software servers
    - Control Units
    - I/O paths (FICON, FCP)
    - Ports and cards (FICON, FCP, disk host adapters, OSA)
    - FICON Directors
    - Fibre channel switches
    - Network routers
  - Mirroring
    - Disks (system, data)
    - Data

### Fundamental High Availability Guidelines (cont.)

- Protect Data Consistency Provide ability for data and file systems to quickly return to a point of consistency after a crash.
  - Journaling databases
  - Journaling file systems
  - Mirroring
- Automate Detection and Failover -- Let the system do the work in order to minimize outage windows.
  - Multipathing
    - FICON vs. FCP
  - VIPA
  - OSA Channel bonding
  - Monitoring and heart beating
  - Clustered middleware
  - Clustered operating systems

_	-		
_	_		
		-	The second se
	_		
	-		

#### High Availability considerations of z/VM and LPARs

Potential Single Point of Failure	Relative Probability of Failure	Relative cost to duplicate
System z hardware	Very Low	High
Disk Subsystem microcode	Very Low	Medium
LPAR	Very Low	Low
z/VM	Low	Low
Linux	Low	Very Low
Application	High	Very Low

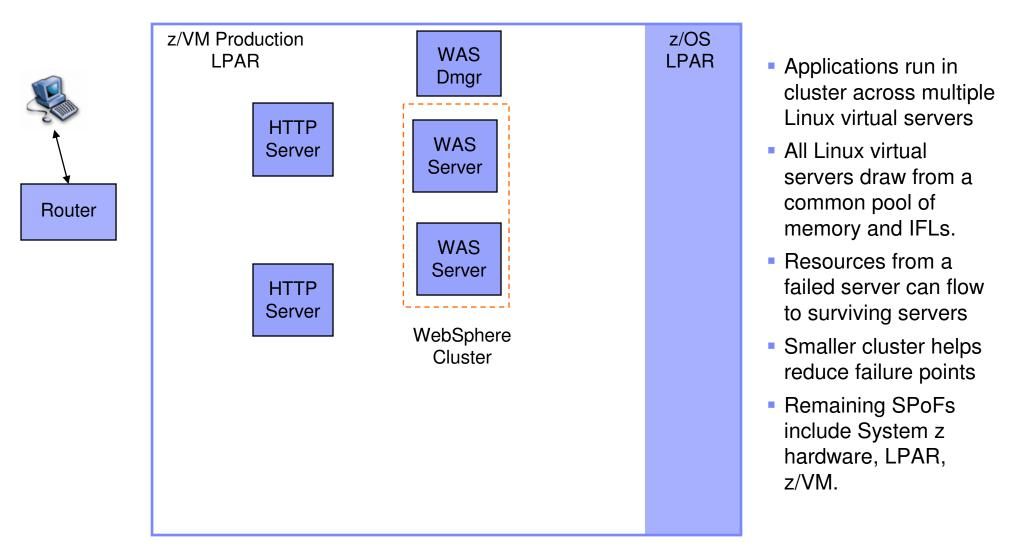
Besides hardware and software failures, what else can cause down time for the application?

- zSeries hardware upgrades requiring POR.
- LPAR configuration changes requiring reboot of the LPAR.
- z/VM maintenance.
- Linux kernel maintenance that requires reboot.
- Application maintenance



## Leveraging Virtualization to Help Reduce Points of Failure

One z/VM LPAR with many Linux virtual servers enables resource sharing

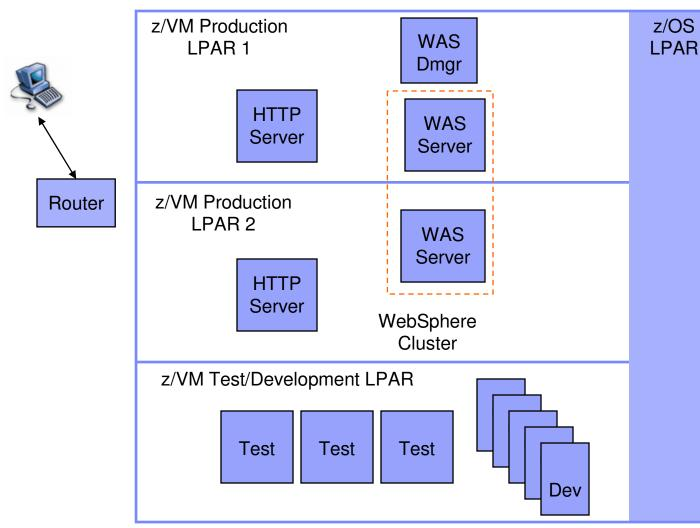


Page 8



# Highly Efficient HA Solution for Linux on System z

3 z/VM LPARs. This solution is designed to eliminate most failure points, for a reasonable cost.

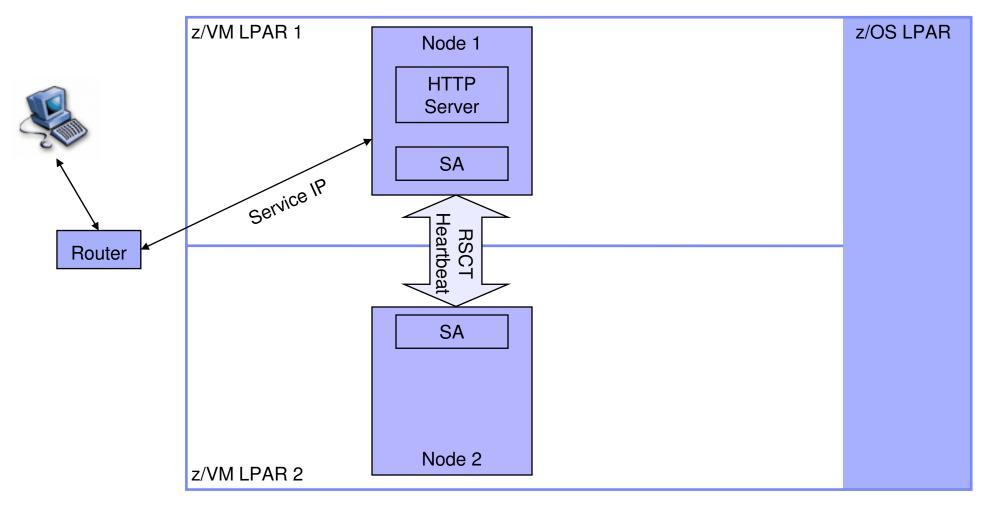


- Two LPARs run production workload.
- One LPAR runs Test/Dev workload.
- Applications run in clusters split between the prod LPARs.
- All LPARs can share a common pool of IFLs.
- Traffic encryption needs minimized
- Remaining SPoF is System z hardware.

Page 9

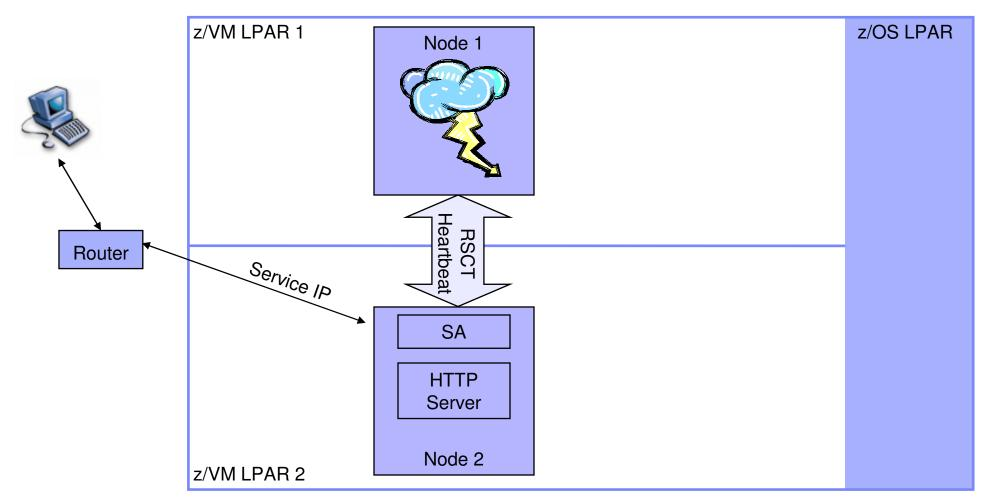
#### Reference Architecture: Active / Cold Standby Cluster

1. IBM Tivoli System Automation for Multiplatform monitors for outage



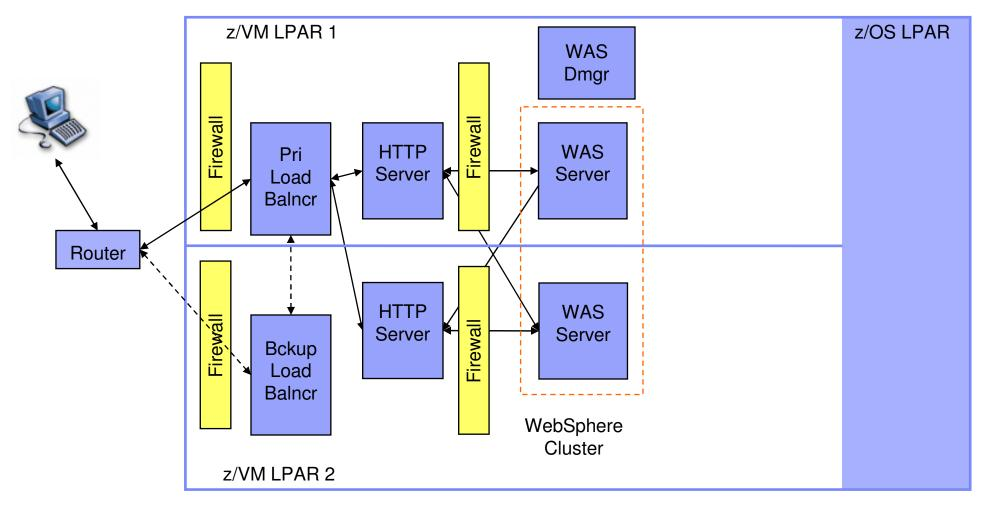
#### Reference Architecture: Active / Cold Standby Cluster

2. IBM Tivoli System Automation detects outage and automates failover



#### Reference Architecture: Active/Active Application Server Cluster

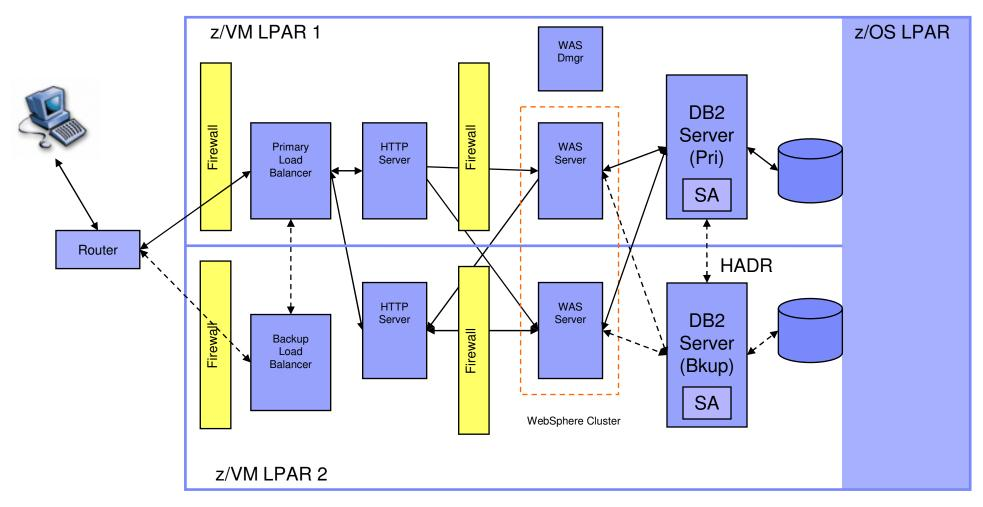
#### Step 1: Setup WebSphere and DMZ



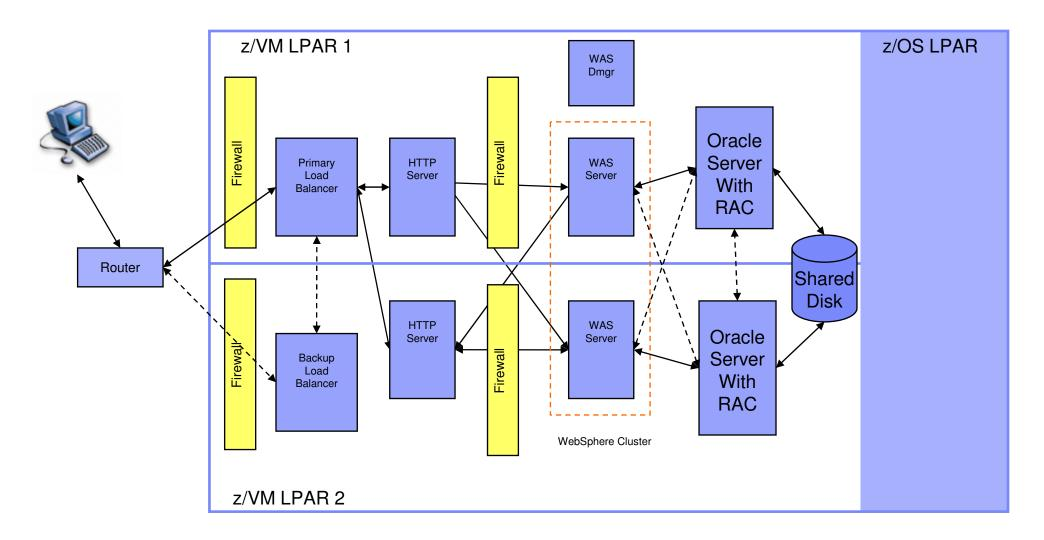


#### Reference Architecture: Active/Active Application Server Cluster with Database Mirroring on Linux

Step 2: Add database. Primary DB2 server with HADR mirroring



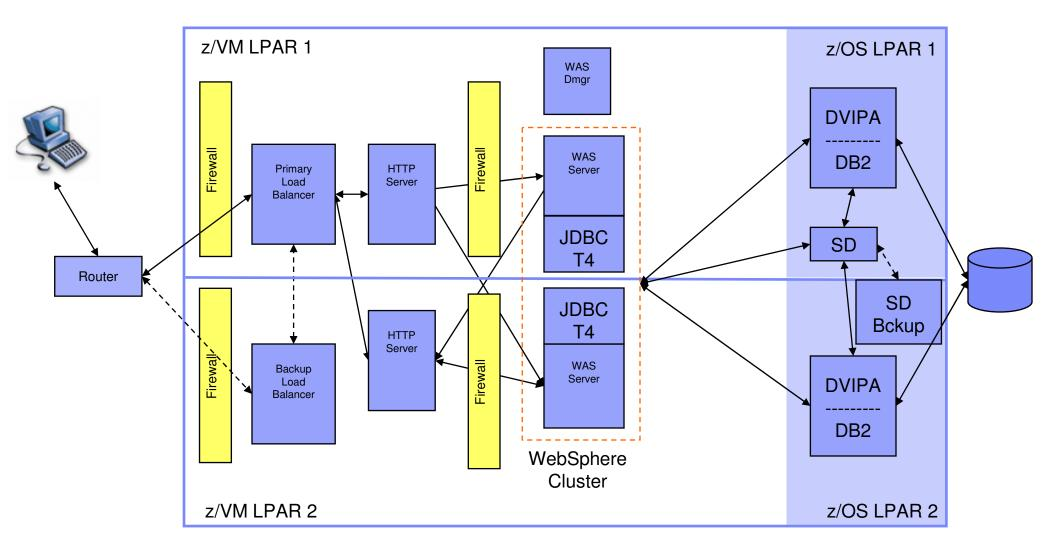
#### Reference Architecture: Active/Active Application Server Cluster with Database Sharing on Linux



#### SHARE Session 9276

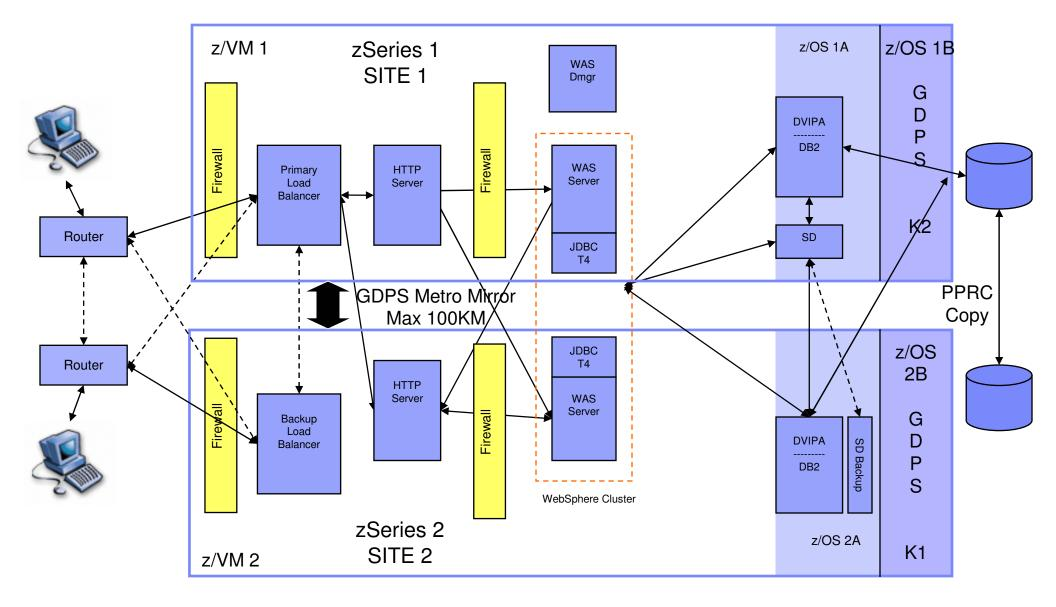


Reference Architecture: Active/Active Application Server with Database Sharing on z/OS in a Parallel Sysplex

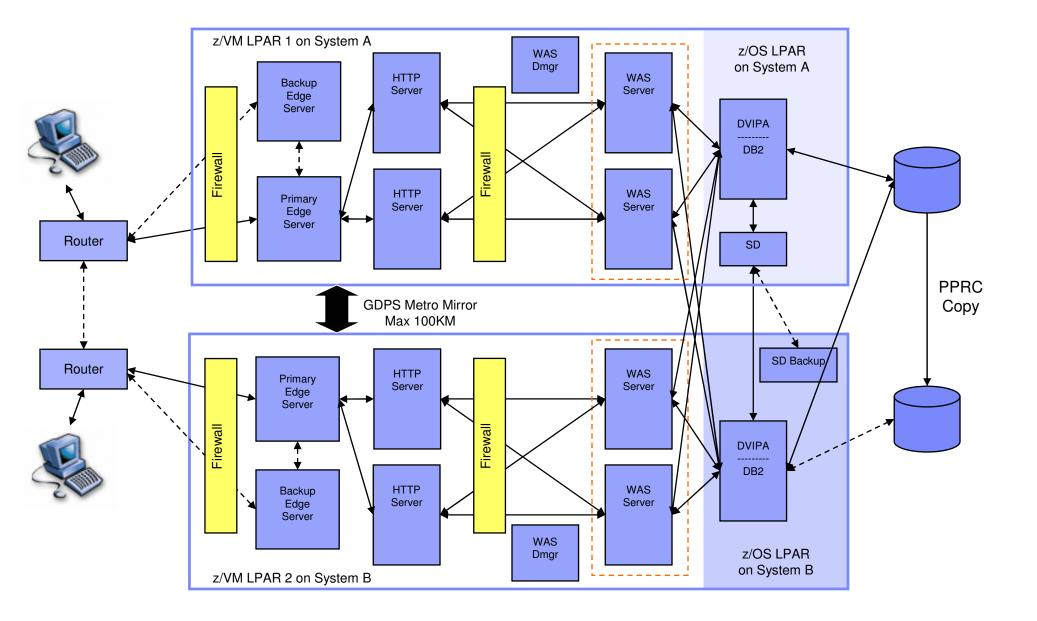




#### Reference Architecture: Active/Active Application Server Cluster with Database Sharing on z/OS Across Cities



#### Another Option: Two WAS Cells.



Page 17

How We've Tested These Architectures

- Exhaustive world-wide review by the IBM HA Community of Practice, and HA Center in Poughkeepsie.
- Stress testing done by the IBM Test and Integration Center for Linux, in Poughkeepsie.

	_		
		1	_
	_		
	_	_	_

# Summary

- As with other environments, maximizing availability translates to eliminating single points of failure.
- The virtualization and shared-resource capabilities available with System z can help
- A variety of possible HA architectures are available. We've touched on several.
- More details available with the referenced papers ...

# **Getting more Information**

#### Get papers on this subject

- High Availability Architectures for Linux on IBM System z
  - Contains detailed information on these architectures and why we chose certain features.
  - Available at www.ibm.com/servers/eserver/zseries/os/linux/library/index.html
- zSeries Platform Test Report for z/OS and Linux Virtual Servers, June 2006 Edition (Part 4. Linux Virtual Servers)
  - Contains detailed information on the setup and testing of these architectures.
  - Available at www-03.ibm.com/servers/eserver/zseries/zos/integtst/
- zSeries Platform Test Report for z/OS and Linux Virtual Servers, June 2007 (Chapter 13: zLVS PET Recovery)
  - Contains detailed information on how to prepare for various potential failures, the indicators that alert you to each failure, and what actions to take to recover
  - Includes GDPS/PPRC Multiplatform Resiliency scenarios
  - Same URL as above



#### **Getting more Information**

#### Redbooks and other White papers on this subject

- WebSphere Application Server Network Deployment V6: High Availability Solutions. SG24-6688
- WebSphere Application Server V6: Scalability and Performance Handbook. SG24-6392
- WebSphere V5.1 Performance, Scalability, and High Availability, SG24-6198
- PeopleSoft V8 on zSeries Using Sysplex Data Sharing and Enterprise Storage Systems. Chapters 3 and 4. SG24-6093
- IBM DB2 Connect Quick Beginnings for DB2 Connect Enterprise Edition Version 8, GC09-4833, chapter 15
- Leveraging z/OS TCP/IP Dynamic VIPAs and Sysplex Distributor for Higher Availability, IBM, <u>www-03.ibm.com/servers/eserver/zseries/library/techpapers/gm130165.html</u>
- Automating DB2 HADR Failover on Linux using Tivoli System Automation, IBM, http://www-306.ibm.com/software/data/db2/linux/papers.html
- Technical Comparison of DB2 HADR and Oracle Data Guard, IBM, <u>http://www-306.ibm.com/software/data/db2/udb/hadr.html</u>
- Oracle Real Application Clusters, Oracle, <u>http://www.oracle.com/technology/products/database/clustering/index.html</u>
- IBM GDPS Web site: <u>www.ibm.com/servers/eserver/zseries/gdps.html</u>



Page 21

# Backup

### Reference Architecture: Active / Cold Standby Cluster

#### Flow

- 1. **IBM Tivoli System Automation for Multiplatforms** (SA). SA runs on each node in the cluster. It monitors cluster nodes and exchanges information through Reliable Scalable Cluster Technology (RSCT) services.
- 2. Service IP. SA creates a Service IP address as an alias on an appropriate network adapter on Node 1 (where the HTTP server will be started).
- 3. **HTTP Server.** One and only one instance of the HTTP server is defined to SA to be able to run in either of the two nodes, with a "depends on" relationship to a single IP address (the Service IP). SA starts the HTTP server on Node 1, then at user-defined intervals invokes a script to confirm it is still up and serving pages. It also monitors the Linux node itself to ensure it remains active.
- 4. Failure Occurs. The HTTP Server node crashes. RSCT determines that Node 1 is no longer responding. TSA moves the Service IP over to Node 2, then restarts the HTTP server there.

#### **Product Versions**

Any version of IBM Tivoli System Automation for Multiplatforms



#### **Architectural Alternatives**

- Tie Breaker. When SAs lose communication with one another, a "split brain" scenario could potentially develop. The subcluster with greater than half of the defined nodes claims "quorum" and takes control (if the subcluster losing quorum contains any critical resources which can only be active on one node in the cluster, it will immediately shut itself down). This works when there are an odd number of nodes. But when the total number of nodes is even, a tie breaker is needed. There are multiple choices:
  - ECKD tie breaker. Whoever gets a reserve on a designated shared volume wins. Hardware guarantees only 1 winner. But could grant quorum to a node which cannot access the network.
  - **Network tie breaker.** Whoever can ping a central point (such as a router on the same subnet as the cluster), wins. Ensures the winner can access the network, but are rare situations where both clusters could win the tiebreaker.
  - Operator tie breaker. Asks a human to decide.
- Cluster Management Software. Some other form of cluster management software could be used. For example, the Linux-HA project offers a popular open source solution

#### Reference Architecture: Active/Active Application Server Cluster

#### Flow

- 1. Communications within an LPAR. All communications within each z/VM LPAR are done via a z/VM Virtual Switch (vswitch). One vswitch with two vswitch controllers (VM userids) is used in each LPAR. Each vswitch uses two sets of OSA ports, preferably on two separate OSA features. Should one vswitch controller or OSA feature fail, communications fail over to the other.
- 2. Load Balancer. Requests enter a router that sends traffic to the cluster IP alias of the primary Load Balancer. Should this Load Balancer fail, the backup Load Balancer will detect the failure, claim the cluster IP alias, and take over for the primary Load Balancer.
- 3. HTTP Server. The Load Balancer sprays requests between the two HTTP servers. Should one of the HTTP servers fail, the Load Balancer detects this and will not route requests to it. The HTTP server serves static pages. It also routes WebSphere requests via the WebSphere plugin to the two WebSphere servers in the cluster. Should one of the WebSphere servers fail, the plugin will detect this and not route requests to it.
- 4. **WebSphere.** The application is deployed to a WebSphere Application Server cluster consisting of two nodes. WebSphere manages the deployment of the application onto the nodes of the cluster, and can upgrade the application on the fly. User session data is replicated among the cluster members so that if a cluster member fails the transaction can typically be continued on the other cluster member.

#### **Product Versions**

Page 27

- WebSphere Application Server Network Deployment V6.0 or newer. This architecture can be done with WebSphere v5 but lacks some of the HA features of WebSphere v6. For these reasons we recommend v6.
- z/VM 4.4 or higher for VSWITCH support

#### Reference Architecture: Active/Active Application Server Cluster with Database Mirroring on Linux



#### Flow

- 5. **DB2 Client (JDBC).** WebSphere runs the application and sends DB2 data requests to the Primary DB2 Server.
- 6. **The DB2 HADR** (High Availability Disaster Recovery) feature is used to provide failover in case of a DB2 failure. HADR uses two DB2 servers and two databases to mirror the data from the primary database to the standby.
  - 1. HADR also communicates to the DB2 clients (the JDBC driver in our case) to inform them of the address of the standby server.
  - 2. IBM Tivoli System Automation running on both DB2 Servers is designed to automatically detect a failure of the primary and issues commands on the standby for its DB2 to become the primary.
  - 3. When communication to the primary DB2 server fails, it is designed so that the clients automatically route requests to the standby server (in-flight transactions are rolled back and the application can then continue from where it left off).

#### **Product Versions**

- DB2 Universal Database (DB2 UDB) 8.2 is the minimum level required for HADR
- Tivoli System Automation for MultiPlatforms, V1.2 (or higher). This is included with DB2 8.2 at no cost for use with DB2.



#### **Architectural Alternatives**

- HADR Modes. There are three modes of operation for HADR. Tradeoff is performance vs. potential transaction loss:
  - 1. Synchronous Mode: Log records written to disk on both primary and standby servers before application receives a successful return code to its commit
  - 2. Near Synchronous Mode: Log records written to disk on primary server are at least in memory on standby prior to notifying application of successful commit
  - 3. Asynchronous Mode: Log records written to disk on primary and passed to TCP/IP socket to be sent to standby prior to notifying application of successful commit
- Cluster Management Software. Some other cluster management software could be used rather than Tivoli System Automation. However, TSA is already included with DB2 V8.2, as are pre-canned automation scripts in support of HADR.
- Database Software. Oracle Data Guard is another version of a database mirroring solution, though with several functional differences compared to DB2 HADR (see white paper referenced at end of presentation)

#### Reference Architecture: Active/Active Application Server Cluster with Database Sharing on Linux

#### Flow

- 1. Edge, HTTP, WebSphere have already been covered and do not change in the scenario.
- 2. Oracle Client (JDBC). WebSphere runs the application and sends data requests to the Oracle Server. The Oracle JDBC thin client-side driver (JDBC Type 4) or the Oracle Call Interface (the JDBC type 2 driver plus the Oracle Client) contacts the Oracle database server.
- 3. Oracle. The servers are configured using Oracle RAC in an active/active configuration with 2 database servers. This means that each server is active and updates a common database file. Should one of the Oracle servers fail, the in-flight transactions are lost, but the other server in the RAC can receive all JDBC requests. The failing RAC node's VIPA fails over to a surviving node in the cluster to speed client reconnect.

#### **Product Versions**

• Oracle 9i or higher with the Real Application Clusters (RAC) option and appropriate client.



#### **Architectural Alternatives**

- Active/Passive cluster. A two node shared database cluster can be configured in Active/Passive mode, along with Oracle RAC Guard. This configuration has no load balancing, but failover will likely be faster.
- **Failover Mode.** There are options as to how RAC will manage failover
  - Session vs SELECT failover. Whether to simply failover sessions, or also failover in-progress queries (TYPE=SESSION/SELECT). Note that SELECT does not failover transactional statements, just queries.
  - Use of pre-established backup connections. Pre-establish connections to shadow processes on the backup node, or establish them at failover time. Speeds failover at the cost of extra memory usage on each node (METHOD=BASIC/PRECONNECT).

#### Reference Architecture: Active/Active Application Server with Database Sharing on z/OS in a Parallel Sysplex

#### IBM

#### Flow

- 1. Edge, HTTP, WebSphere have already been covered and do not change in the scenario.
- 2. JDBC T4. Each WAS server is configured to use the JDBC Type 4 driver. This JDBC driver is used to communicate with the DB2 z/OS data sharing group members. Once properly configured it is sysplex aware and works cooperatively with DB2 and WLM on z/OS to balance workload across available members of the DB2 data sharing group. It will relocate work away from a failed or overloaded DB2 member to one that is up and underutilized on a transaction-by-transaction (rather than connection) basis.
- 3. Sysplex Distributor. On z/OS, Sysplex Distributor provides an initial contact single cluster IP address (known as a group Dynamic VIPA) for the data sharing group, which has built-in redundancy across network adapters and z/OS images. After initial contact, all subsequent communication is directly between the JDBC T4 client and the DB2 data sharing group members.
- 4. **DB2.** All DB2 group members in the Parallel Sysplex have equal access to a shared database. Should a DB2 group member fail, in-flight transactions to that DB2 will fail and be rolled back, but subsequent transactions are designed to be automatically rerouted to surviving DB2 group members. z/OS ARM (Automatic Restart Manager) may automatically restart a failed DB2 on the same or a different z/OS system (based on user-defined policy). If restarted elsewhere, the sysplex-aware TCP/IP stacks can enable its dynamic VIPA address to automatically follow it to the new system.



#### **Architectural Alternatives**

- DB2 Connect EE vs. JDBC T4. DB2 Connect EE is also sysplex aware and can be used in place of the JDBC Type 4 driver. It can also be configured with a hot standby server that will take over in the event of a failure. However, using DB2 Connect introduces another layer, with the associated additional overhead and points of failure.
- Sysplex Distributor Inclusion. Sysplex distributor is only used for initial contact between the JDBC T4 driver and the DB2 data sharing group members. After that, it steps out of the picture.
  - It could be omitted and an initial DB2 member to contact could be pre-defined to the client instead. However, this requires that particular DB2 member must be active during initialization of the workload.
  - If a DNS has been placed within the Parallel Sysplex, DNS/WLM could also be used in place of Sysplex Distributor.



#### **Product Versions**

- JDBC Type 4 Driver sysplex support is available with JDBC driver 2.7 and above. This ships with DB2 UDB V8.2 fix pack 3, a.k.a. DB2 UDB V8.1 fix pack 10
  - To setup sysplex awareness please refer to the topic "DB2 Universal JDBC Driver connection concentrator and Sysplex workload balancing" in this link: <u>http://publib.boulder.ibm.com/infocenter/db2luw/v8/topic/com.ibm.db2.udb.rn.do</u> <u>c/rn/r0012130.htm#wq575</u>.
- DB2 Distributed Data Facility for z/OS V6 and V7 support for DVIPA and Dynamic DVIPA is provided through APAR PQ46659.
- Base Dynamic VIPA support is available with OS/390 V2R8 and higher.
- Base Sysplex Distributor support is available with OS/390 V2R10 and higher. Support for integration of Sysplex Distributor with Cisco MNLB function (not shown in this architecture) is available with z/OS V1R2 and higher. Fast connection reset support is available with z/OS V1R2 and higher.

#### Reference Architecture: Active/Active Application Server Cluster with Database Sharing on z/OS Across Cities



#### Flow (Single WAS Cell)

- 1. Edge, HTTP, WebSphere, DB2 Connect, Sysplex Distributor, and DB2 have already been covered and do not change in the scenario.
- GDPS/PPRC V3.2. All critical data resides on storage subsystem(s) in site 1 (the primary copy of data) and is mirrored to site 2 (the secondary copy of data) via synchronous Peer-to-Peer Remote Copy (PPRC). PPRC is designed to make it possible for a site switch with no data loss.

The primary Controlling System (K1) running in Site 2:

- Monitors the Parallel Sysplex cluster, coupling facilities, and storage subsystems and maintain GDPS status.
- Manages a controlled site switch for outages of z/OS and Parallel Sysplex, z/VM, and Linux for zSeries (as a guest under z/VM).
- Invokes HyperSwap on z/OS and z/VM for a site switch of disk subsystems, which can eliminate the need for an IPL at the recovery site to use the mirrored disks.
- Works with Tivoli System Automation Multiplatform across z/VM and Linux to understand their state and coordinate their restart during the recovery phase.
- Invokes network switching, based on user-defined automation scripts

#### **Product Versions**

 GDPS/PPRC Multiplatform requires IGS services to provide proper setup and education. It is not sold separately.



#### Flow (Two WAS Cells)

- **1. Edge** flows do not change.
- 2. HTTP, WebSphere are clustered only within their own LPAR. Since each cell is independent, requests do not flow between LPARs.
- 3. Sysplex Distributor, DB2, GDPS/PPRC have already been covered and do not change in the scenario.



#### Pros (Two WAS Cells)

- 1. Avoid communication latency as stages of a request bounce between datacenters.
- 2. **Deployment Mgr** is available in the surviving cell.
- 3. Simpler application version updates. New app versions can be deployed in one cell, and if found to have problems, that cell can be fenced off and backed out while the other cell continued running the older app version.

# Cons (Two WAS Cells)

- **1. Session Affinity.** The routers must now maintain session affinity.
- 2. **Deployments must be done twice.** Since each cell is independent, all deployments and configuration changes must be made in each cell.

Notes:

 We accept the loss of HTTP session objects. Users having to login again is acceptable when we loose a datacenter.



## Architectural Alternatives (Either Approach)

Each server must have sufficient capacity to run the workload should the other site fail. This can be costly to configure. Alternatives to help optimize that cost:

- Expendable work. Workload is normally split between sites. Each site is over configured so it is ready to instantly absorb the other's work if needed. During normal operation, excess capacity at each site is consumed by lower priority, expendable work. In a failover situation, expendable work is stopped to free up resources for the other site's incoming work.
- Capacity Upgrade on Demand. Workload is normally split between sites. Each site is only configured with capacity to handle normal operations, but is also setup with Capacity Upgrade on Demand (CUoD). In a failover situation, additional CPUs are brought online at the surviving site. This approach gives lower cost as long as reduced performance can be tolerated during the first few minutes of a failover until the upgrade CPUs are brought online.
- Active / Passive Deployment. Workload normally contained at Site 1, standby server capability only at Site 2 (the GDPS K1 z/OS system is the only active system at Site 2). Primary and secondary disk configurations active at both sites. During fail over, CUoD adds resources to surviving site, and standby servers are started. Helps save hardware and software costs, but lengthens recovery time.